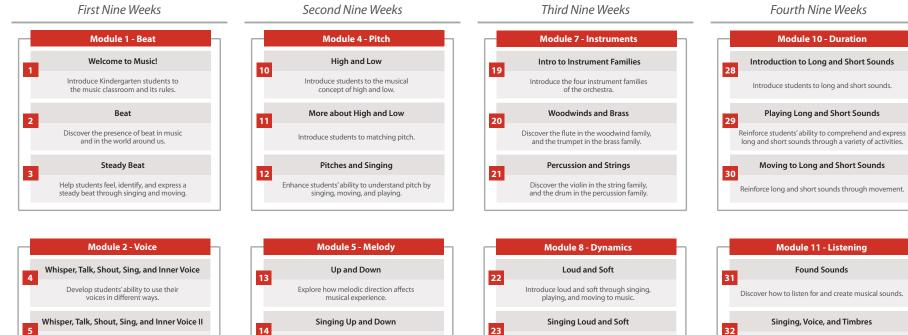


Kindergarten Curriculum Map



Reinforce students' abilities to use their voices in different ways.


My First Performance 6 The purpose of this lesson is to promote students' vocal ability by singing and moving to a variety of songs.

	2	Explore how melodic direction affects musical experience.
1	4	Singing Up and Down
	-	Promote students' experience of melodic direction through listening, singing, and moving.
1	5	Sing it!
	2	Develop students' experience with melody by introducing a celebration song through listening and singing.












Module 12-Year End Review Keyword and Activity Review 34 Review keywords and favorite songs learned during the school year by singing, playing, and moving. Year-End Assessment and **Favorite Songs Review** 35 Assess students' knowledge of keywords and concepts learned during the school year. Family Day 36 Showcase students' musical progress made during the course of the school year.









Third Nine Weeks

Fourth Nine Weeks **Module 10 - Instruments** String Family Introduction Reinforce the four instrument families of the orchestra, and discover the instruments in the string family. All About Percussion Discover the members of the percussion family. **Classroom Percussion Instruments** Reinforce the percussion family by playing unpitched classroom percussion instruments.



	Module 5 - Lines and Spaces
13	Intro to Lines and Spaces
	Visualize the relationship between so and mi on a two line staff.
14	We're Getting into Treble Clef
14	Reinforce the relationship of pitches on the staff, and discover the treble clef.
15	Pitches and Intervals
15	Experience the aural and spatial relationship between so, mi and la on a two line music staff.
_	










Module 6 - Melody **Melodic Patterns and Directions** 16 Experience melodic patterns and directions through singing, playing, creating, and moving. What Is Melody? Define and experience melody through listening, singing, and playing. What is a Song? Introduce the basics of song through listening, singing, and composing.














Second Nine Weeks



Module 6 - The Baroque Period

The Baroque Period

Introduce students to the Baroque Period

music, art, and composers.

Baroque Period Music

Introduce musical ornamentation used

in Baroque music.

Baroque Composers and Orchestra


Introduce students to famous Baroque

composers and orchestra

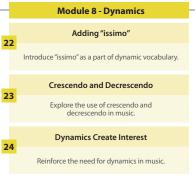
16

17

18



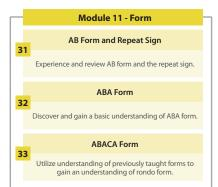


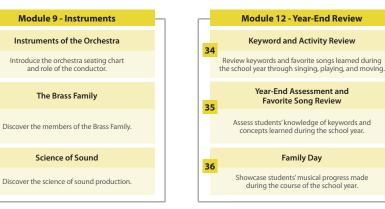


25

26

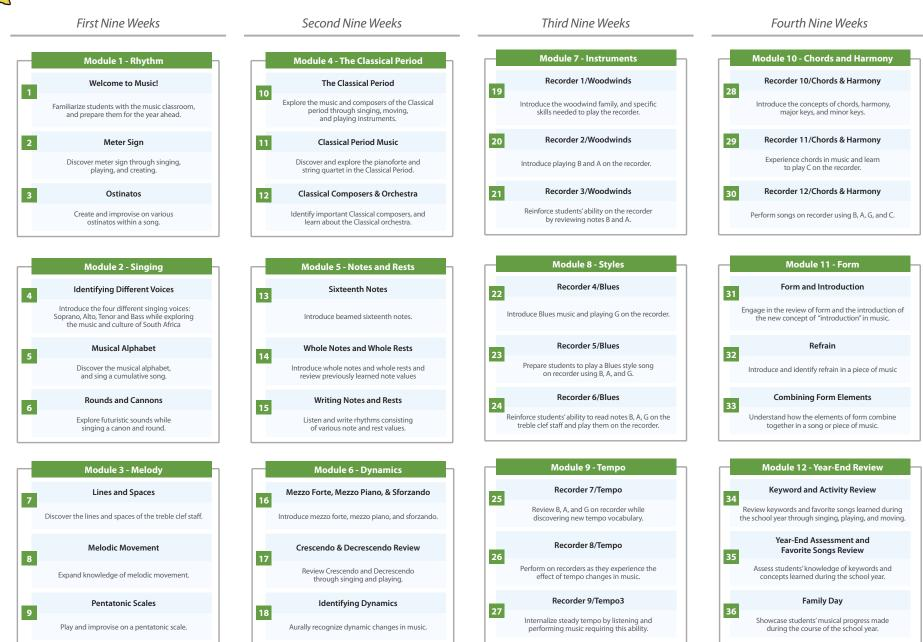
27



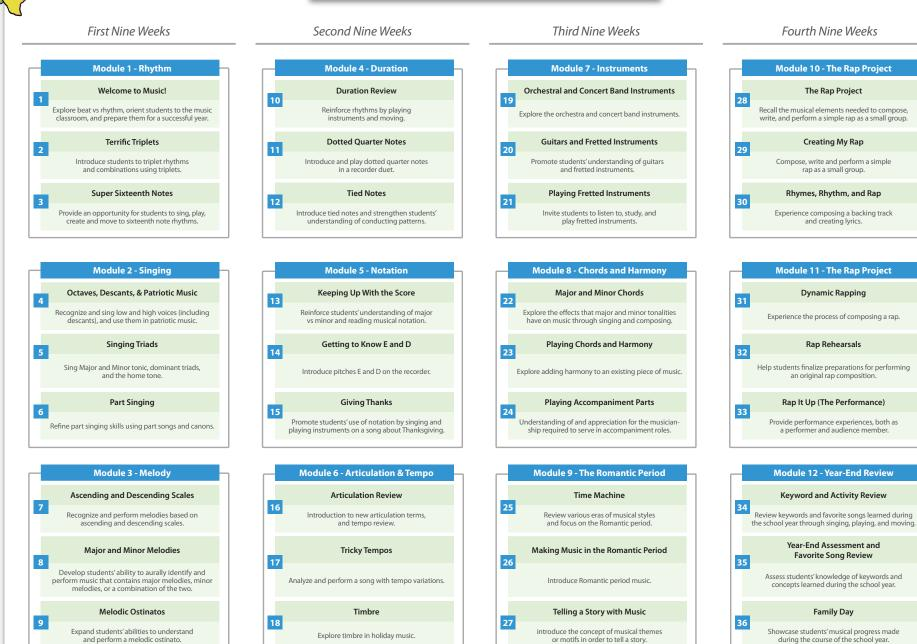





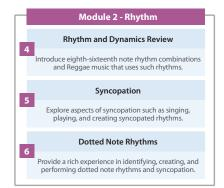
Teres CK

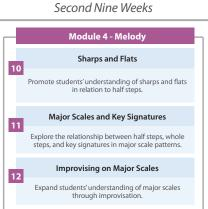


CIKES TA









Module 5 - Notation

Notation Symbol Review

Review basic music notation fundamentals

and introduce D.C. and D.S. al fine.
Use of Accidentals

Utilize accidentals by singing and playing instruments.


Use of Dynamics

Experience dynamics through singing,

moving, and notating.



Fourth Nine Weeks Module 10 - The Commercial Project Creating a Commercial Project Begin the process of creating a commercial jingle project. Our Product Choosing a product and writing an advertisement. Composing Our Live Music Create and perform live music to enhance the effectiveness of their commercial jingle.







 Module 6 - Listening

 Performance Evaluations

 16
 Develop music evaluation skills.

 Writing Rhythms and Melodies

 17
 Develop rhythm dictation skills in meters of 3 and 4.

 Identifying Music Styles

 18
 Identify various music styles through listening.

